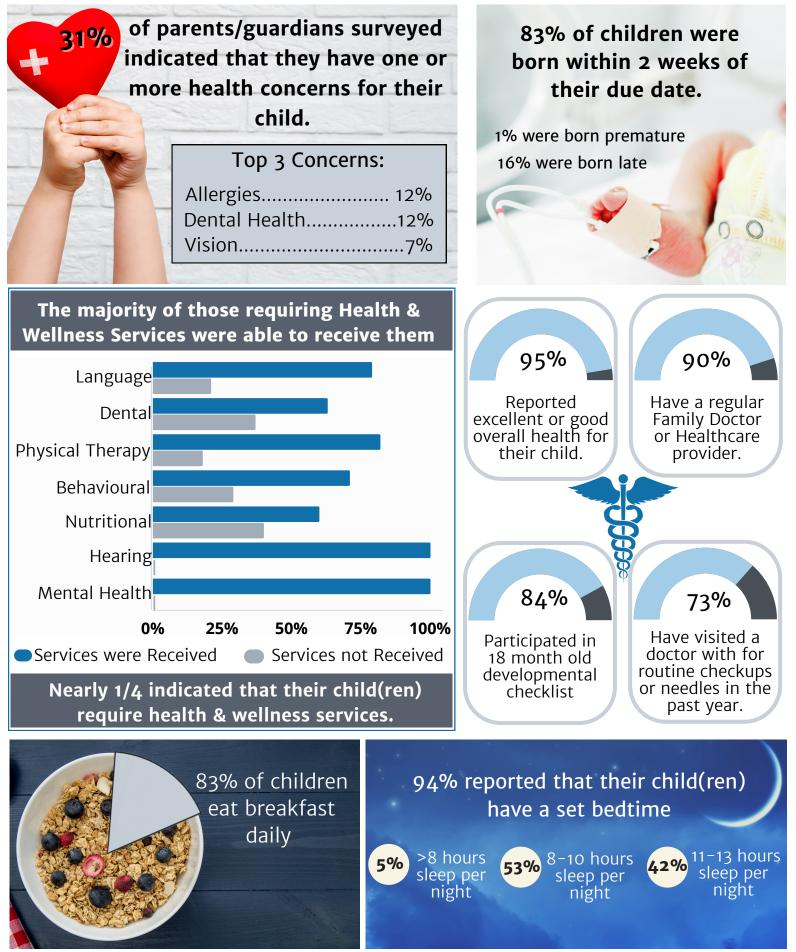
# District of Nipissing Pre-Kindergarten Experiences Survey (PKES)

To gain a better understanding of the overall health and well-being of children and families within the District of Nipissing, this voluntary survey examined the environment, relationships, services and other aspects of daily life.

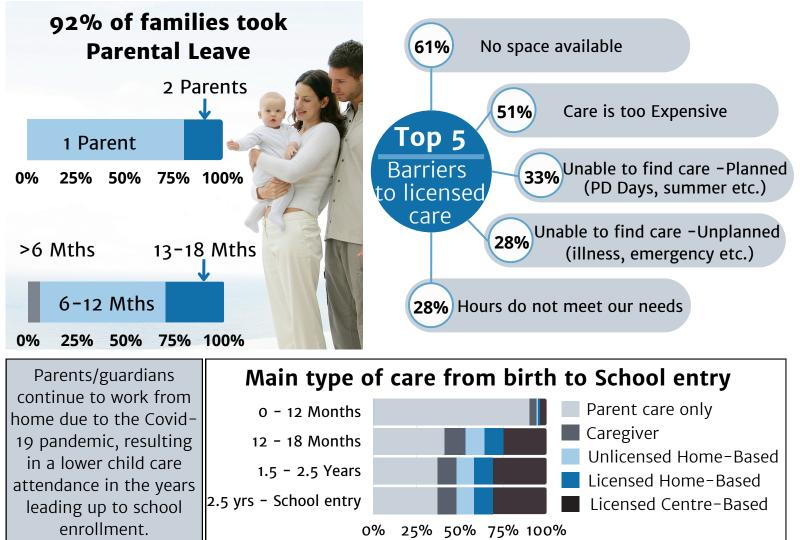
2021

The estimated response rate of the survey was approximately 7% therefore, caution should be used when interpreting the results and should not be used to draw conclusions for the entire district.

## CHILD HEALTH & DEVELOPMENT



### CHILD CARE



District of Nipissing Social Services Administration Board



Conseil d'administration des services sociaux du district de Nipissing

# **District of Nipissing Pre-Kindergarten Experiences Survey (PKES)**

# 2021

## EARLY YEARS EXPERIENCES

Parents/guardians reported that their children participated in the following program types at least once in the year prior to starting school:



Family



**Reading & Literacy** 



**Physical Activity** 



Music, Arts, or Dance

#### Screen time (phone, TV, video games etc.)

Nearly 1/2 of children spend an hour or more on electronics during a regular week day, climbing to more than 3/4 of children on the weekends.

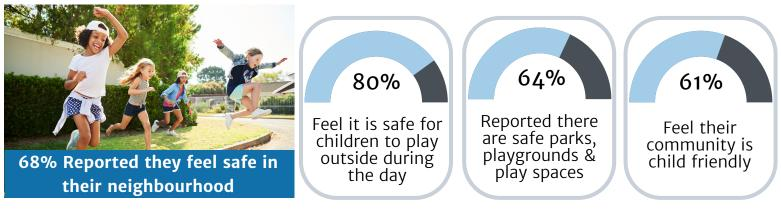
	Week day	Weekend
None	2%	0%
Less than 15 min	8%	0%
15 min- 1 hr	38%	18%
1 - 2 hrs	37%	38%
More than 2 hrs	7%	38%

#### Top 5 activities that children are engaging in on a daily basis with their loved ones:

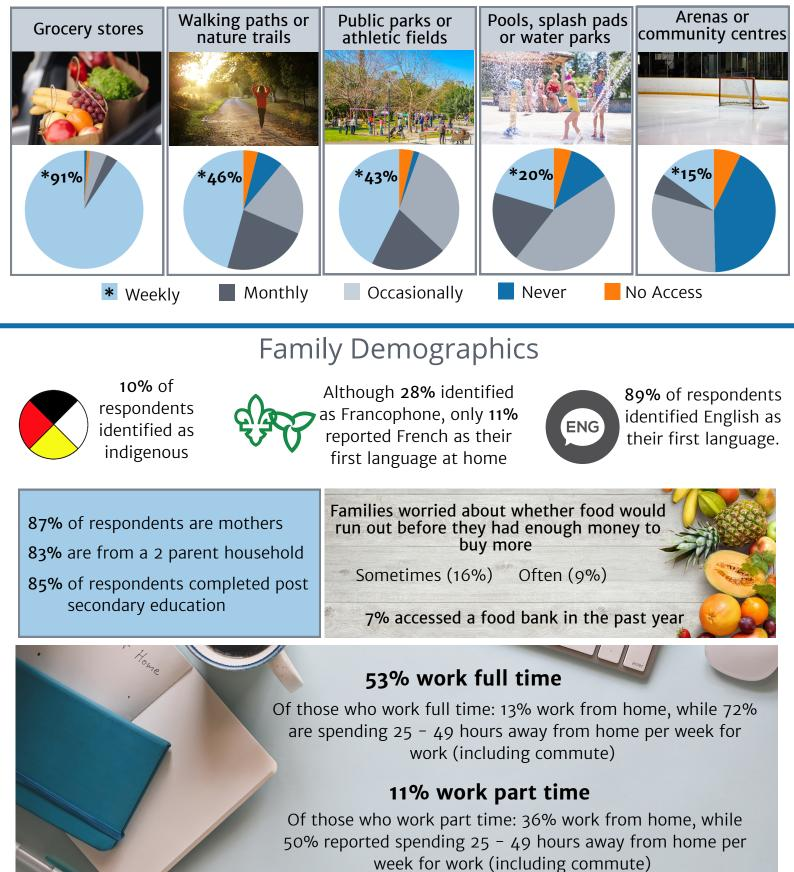


Talking about their day......95% Telling/reading stories......73% Doing household chores......65% Getting help with letter sound...60%

### Community



#### How often do families access the following amenities in their community?



**District of Nipissing** Social Services Administration Board



Conseil d'administration des services sociaux du district de Nipissing